## Appendix A: What Does a DID Identify?

Although the DID specification clearly states that a DID identifies the DID subject, and that a DID subject can be anything that can be identified with a URI, there are several finer details about DID identification architecture which can be important to certain applications, particularly those for the Semantic Web. This appendix explains these finer details.

#### Information resources and non-information resources

In W3C Semantic Web architecture, all resources have URIs, but there is a distinction between **information resources** and **non-information resources**. An information resource is any type of digital object. In most (but not all) cases, such an object has one or more **representations** that can be retrieved over a digital network. Examples include web pages, files, images, videos, audio clips, and any other data structure that can be "on" the World Wide Web.

A DID document is an information resource because it fits this definition.

A non-information resource is anything that cannot directly be "on" the World Wide Web because it does not exist as a digital object on a network. Examples include people, organizations, physical objects (the Eiffel Tower, the moon), places ("Bolivia", "Gibraltar"), or logical concepts ("calculus", "peace", "unicorn").

Such non-information resources **cannot have representations** because by definition they are not "made" of information. However, they still need to be referred to by people (and by other information resources). For this reason, the W3C recommends

- 1. A non-information resource should still be identified with a URI that uniquely identifies that resource (and nothing else).
- 2. **That URI should enable discovery of other URIs** that identify other information resources associated with the non-information resource.
- 3. **Those other information resources can return** *descriptions* **of the non-information resource.** A description does not *represent* a resource, it only *describes* it.

These architectural requirements posed a dilemma for the Semantic Web community that can be summarized by the following recommendation from the W3C:1

There should be no confusion between identifiers for Web documents and identifiers for other resources. URIs are meant to identify only one of them, so one URI can't stand for both a Web document and a real-world object.

<sup>&</sup>lt;sup>1</sup> "Cool URIs for the Semantic Web": <a href="https://www.w3.org/TR/cooluris/">https://www.w3.org/TR/cooluris/</a>

In short, the dilemma is: how do you distinguish between URIs for information resources that *should* return one or more representations and URIs for non-information resources that *must not* return any representations—yet *should* still be able to be dereferenced to discover other URIs for associated information resources.<sup>2</sup>

The answer the W3C Technical Architecture Board (TAB) arrived at for this dilemma can be summarized as follows:<sup>3</sup>

- 1. A URI always identifies one resource and only one resource—no matter whether it is an information resource or a non-information resource.
- 2. If the resource is an information resource, the URI can be used to directly retrieve representations of the resource.
- 3. If the resource is a non-information resource, the URI identifying it must not return any representations of the resource. However it should be possible to use that URI to discover other URIs that identify *associated* information resources. Those information resources can return *descriptions* of the non-information resource.
- 4. This mapping between the URI identifying the non-information resource and other URIs identifying associated information resources can be accomplished in one of two ways:
  - a. The URI for the non-information resource can be constructed by adding a URI fragment to an information resource URI. In this case, only the information resource URI can be used to retrieve a description of the non-information resource. The W3C TAB calls this option "hash URIs".
  - b. An HTTP server can be programmed to provide a HTTP 303 seeOther response code in response to a request for the non-information resource URI. This 303 response code can provide a reference to an associated information resource URI. The W3C TAB calls this option "303 URIs".

While both of these solutions work, the Semantic Web community has never been entirely happy with either. In the first case, some information resources use URI fragments to identify other information resources, so you cannot assume that all URIs ending in fragments identify non-information resources. In the second case, requiring an HTTP request to determine the semantic status of a URI generates extra web traffic, and in some cases URIs identifying non-information resources simply do not have an associated web server.

<sup>&</sup>lt;sup>2</sup> In Semantic Web architecture this is known as the HTTP Range 14 problem.

<sup>&</sup>lt;sup>3</sup> "Cool URIs for the Semantic Web": <a href="https://www.w3.org/TR/cooluris/">https://www.w3.org/TR/cooluris/</a>

### How DID architecture addresses this challenge

DIDs offer a different solution to this dilemma. Here's how it works:

- First, by definition, a DID always identifies an information resource—a DID document.
- Secondly, although by itself the DID document is an information resource with one or more representations as defined by this specification, these representations are always a description of the DID subject. The DID document is never a representation of the DID subject.
- As a unique descriptor of the DID subject, the DID document serves as a functional identifier of the DID subject—no matter whether the DID subject is an information resource or a non-information resource. This is illustrated in Figure 1 below.

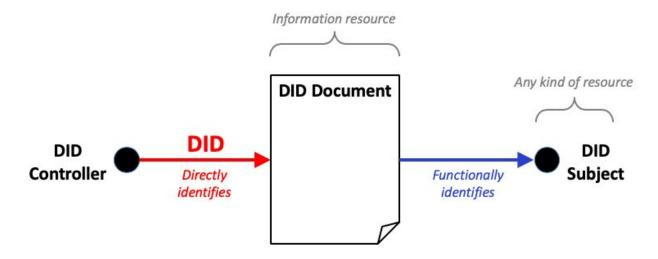


Figure 1: How a DID can functionally identify any kind of DID subject even though the DID document is itself an information resource

Although this identification is indirect—from the DID to the DID document to the DID subject—it nonetheless meets the definition of a URI as identifying exactly one resource while functionally identifying (and describing) the resource intended by the DID controller.<sup>4</sup>

<sup>&</sup>lt;sup>4</sup> Technically every DID document is a unique identifier for the DID subject because as an information object it MUST contain the DID, which is itself a unique identifier for the DID subject.

This indirect identification architecture offers three advantages:

- 1. It works identically for both information resources and non-information resources. While only information resources can have representations, both information and non-information resources can have descriptions. That's why DID documents can describe both.
- 2. It provides a clean solution for distinguishing whether a DID functionally identifies and describes an information resource or a non-information resource. As explained in more detail in the following sections, this solution does *not* require:
  - a. Special syntax—it works uniformly with all DIDs.
  - b. Programming a web server—it works entirely with DID documents.
- 3. This solution is entirely under the control of DID controllers by virtue of their DID documents. This *control-of-description* relationship is shown in Figure 2.

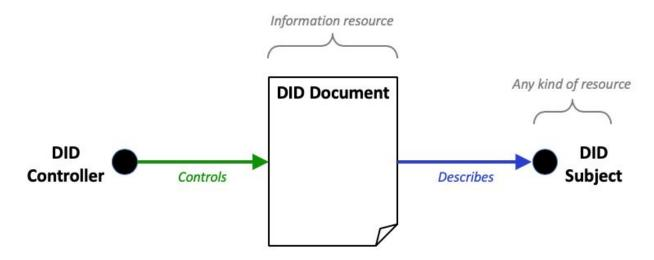


Figure 2: How a DID controller controls DID identification using a DID document as a descriptor

So how does a DID document distinguish between a DID for an information resource and a DID for a non-information resource? The answer lies in two specific properties of a DID document. We will treat each in turn.

#### Describing information resources with the representation property

The key difference between information resources and non-information resources is that **only the former can return representations**. So if a DID document describes an information resource, the DID controller can use the representation property to precisely map the DID to URIs for representations of the resource.

There are two options for doing this—one by value and one by reference. This JSON-LD provides an example of both:

{

```
"@context": "https://www.w3.org/ns/did/v1",
"id": "did:example:123456789abcdefghi",
"representation": [{
    // used to contain a representation
    "id": "did:example:123456789abcdefghi#rep-1",
    "media-type": "application/json",
    "value": "some-json-structure-here"
},
{
    // used to refer to a representation
    "id": "did:example:123456789abcdefghi#rep-2",
    "seeAlso": "http://example.com/example"
}]
}
```

Both options use the id subproperty to uniquely identify an instance of the representation property within the DID document using a DID fragment. This enables a unique DID URL to identify a representation of the resource.

The first option is to use the value subproperty to map a DID URL directly to a representation embedded in the DID document itself. From an RDF graph perspective, this corresponds to the following two RDF statements—the first one asserting the DID URL and the second one asserting the rdf:value of the representation:<sup>5</sup>

```
<DID> <did:representation> <DID URL>
<DID URL> <rdf:value> ...value...
```

Note that the DID and the DID URL both ultimately identify the same information resource—they just dereference differently. The DID dereferences to a *description* of the information resource—the DID document. The DID URL dereferences to a *representation* of the information resource—the value of the <code>value</code> property directly contained inside the DID document, as shown in Figure 4 (using JSON notation):

<sup>&</sup>lt;sup>5</sup> See https://www.w3.org/TR/rdf-schema/#ch\_value

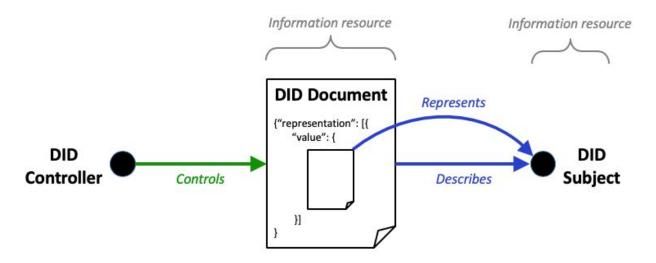


Figure 3: A DID document containing a representation of the DID subject as an information resource

The second option is to use the <code>seeAlso</code> subproperty to map a DID URL to a URI identifying a representation of the information resource external to the DID document. From an RDF graph perspective, this corresponds to the following two RDF statements—the first one asserting the DID URL and the second one asserting that the DID URL maps to another URI using the <code>rdfs:seeAlso</code> property:<sup>6</sup>

```
<DID> <did:representation> <DID URL> <DID URL> <rdfs:seeAlso> <URI>
```

In this case, the DID, the DID URL, and the <code>seeAlso</code> URI all ultimately identify the same resource. As always, the DID dereferences to a *description* of the resource—the DID document. The DID URL dereferences to the value of the <code>seeAlso</code> property, which must be a URI. This effectively serves as a "logical redirect" to the URI which in turn dereferences to a representation of the resource as shown in Figure 4:

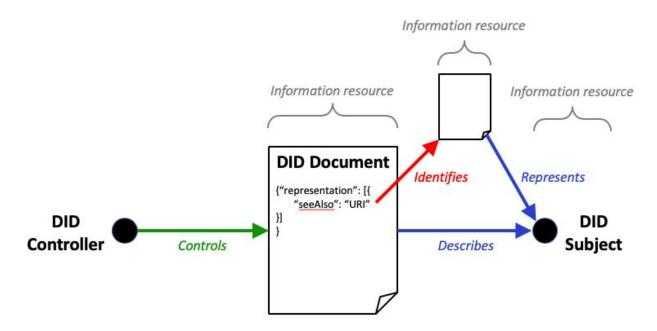


Figure 4: A DID document referencing a external representation of the DID subject as an information resource

-

<sup>&</sup>lt;sup>6</sup> See <a href="https://www.w3.org/TR/rdf-schema/#ch\_seealso">https://www.w3.org/TR/rdf-schema/#ch\_seealso</a>

#### Describing non-information resources with the seeOther property

As explained above, W3C Semantic Web architecture requires that the URI for a non-information resource **must not** return a representation because that would confuse it with an information resource. A non-information resource can only be *described* by an information resource. What DID architecture does is **standardize this description in the form of a DID document**.

In this way, DID architecture already fulfills this recommendation from the W3C:7

Given only a URI, machines and people should be able to retrieve a description about the resource identified by the URI from the Web. Such a look-up mechanism is important to establish shared understanding of what a URI identifies. Machines should get RDF data and humans should get a readable representation, such as HTML. The standard Web transfer protocol, HTTP, should be used.

But what if the DID controller wants the DID document to be able to refer to other information resources that also describe the non-information resource? This is the purpose of the seeother property of a DID document as shown in this JSON-LD example:

```
{
  "@context": "https://www.w3.org/ns/did/v1",
  "id": "did:example:123456789abcdefghi",
  "seeOther": [
     "https://example.com/some/other/description.html",
     "https://example.com/some/other/description.rdf"
  ]
}
```

Note that the values of both the seeOther property and the seeAlso subproperty of the representation property are URIs. The difference is the meaning of these URIs from a Semantic Web standpoint:

- With seeAlso, the URI is another identifier for the same information resource functionally identified by the DID document.
- With seeOther, the URI is an identifier for another information resource that describes the non-information resource functionally identified by the DID document.

<sup>&</sup>lt;sup>7</sup> "Cool URIs for the Semantic Web": <a href="https://www.w3.org/TR/cooluris/">https://www.w3.org/TR/cooluris/</a>. Note that, although it is not strictly required that a DID document use an RDF-based representation such as JSON-LD, it certainly can use that format to meet the letter of this W3C recommendation.

The use of the seeOther property is visually illustrated in Figure 5:

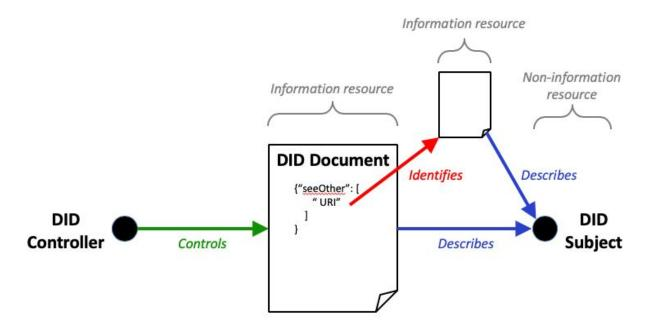


Figure 5: A DID document referencing an external information resource to further describe a DID subject as a non-information resource

It follows that a DID document should only include a representation property if it functionally identifies an information resource, and it should only include a seeOther property if it functionally identifies a non-information resource, but never both. Only if a DID document contains neither property is it indeterminate whether it functionally identifies an information or a non-information resource.

#### Example use cases

Here are two examples to illustrate the real-world value of being able to unambiguously distinguish between information and non-information resources.

The first example is a web page about an author. This web page is identified with a standard HTTP URL. From the Semantic Web standpoint, this URL identifies exactly one information resource—a page of a website. The URL can be dereferenced to retrieve a representation of that resource—the current version of the web page. No dilemma here.

Now, if the same web home page is identified with a DID, it adds a layer of indirection. The DID identifies a DID document and the DID document functionally identifies and describes the web page. As described above, it is easy for this DID document to reference the current URL for the web page using the <code>seeAlso</code> property. The net result is that as an information resource, the web page effectively has two identifiers: the DID (functionally via the DID document), and the URL (directly via the Web).

Note that one benefit of such a layer of indirection is that *the DID never needs to change* even if the URL for the web page changes. DIDs effectively function as URNs (Uniform Resource Names)—persistent identifiers for information resources whose network location can change over time.<sup>8</sup>

Now let's take a second example—this time of a non-information resource: the author. Say she wants to create a URI to identify herself as the author in an RDF document describing one of her books. If the author used the URL of her web page, she runs into the Semantic Web dilemma: does the URL identify the web page as an information resource or the author as a non-information resource?

However if the author creates a DID to identify herself, even though that DID dereferences to a DID document as an information resource, that DID document functionally identifies the *author*—a non-information resource. As explained above, this DID document can also reference the URL for the author's web page (an information resource) using the seeOther property.

Now there's no confusion. We have a clean separation: a DID and DID document that identifies the author as a non-information resource, and a URL that identifies a web page as an associated information resource with a description of the author. And the URL for the web page can be discovered from the DID. (If helpful, the author's DID can also be discovered from the web page if she publishes it there—although for security reasons this DID should be dereferenced to verify that its DID document also a seeother with the URL of the web page.)

This separation becomes even stronger if the author *also creates a DID for her web page*. Now the author can use the first DID to identify herself as a person and the second DID to identify her web page. Both of these DIDs are permanent, semantically distinct, cryptographically verifiable, and under her personal control for as long as she wants them.

<sup>8</sup> https://tools.ietf.org/html/rfc8141

# Appendix B: DID Controllers and DID Subjects

The relationship between DID controllers and DID subjects can be confusing. The W3C DID Working Group has found it helpful to classify DID subjects into two disjoint sets based on their relationship to the DID controller.

#### Set 1: The DID subject is the DID controller

The first set, shown in Figure 1, is the common scenario where the DID subject is also the DID controller. This is the case when an individual or organization creates a DID to self-identify.

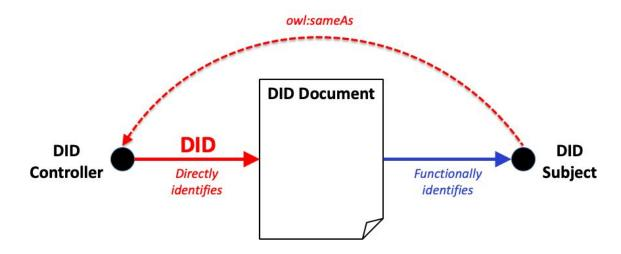


Figure 1: The DID subject is the same entity as the DID controller

From a graph model perspective, even though the nodes identified as the DID controller and DID subject in Figure 1 are distinct, there is a logical arc connecting them to express a semantic equivalence relationship (in RDF/OWL, this is expressed using the <a href="mailto:owl:sameAs predicate">owl:sameAs predicate</a>).

#### Set 2: The DID subject is <u>not</u> the DID controller

In the second case, shown in Figure 2, the DID subject is a separate entity from the DID controller. This would be the case when, for example, a parent creates a DID for a child; a corporation creates a DID for a subsidiary; or a manufacturer creates a DID for a product, an IoT device, or a digital file.

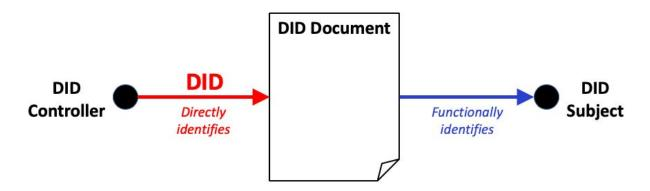


Figure 2: The DID subject is a separate entity from the DID controller

From a graph model perspective, the only difference between Figure 1 and Figure 2 is that in the latter there is no owl:sameAs arc connecting the DID subject and DID controller nodes.

Also note that, as explained in Appendix A, the DID document is always a *description* and never a *representation* of the DID subject, no matter whether the DID subject is or is not the DID controller.

## **Appendix C: Multiple DID Controllers**

In both cases described in Appendix B, a DID document may have more than one DID controller. In this situation there are three logical options available to the DID controllers.

#### **Option #1: Independent DID Controllers**

In the first option, all the DID controllers may all act separately, i.e., each of them has full power to update the DID document. In this configuration (shown in Figure 1):

- Each additional DID controller is another distinct graph node.
- The same arc ("controls") exists between each DID controller and the DID document.

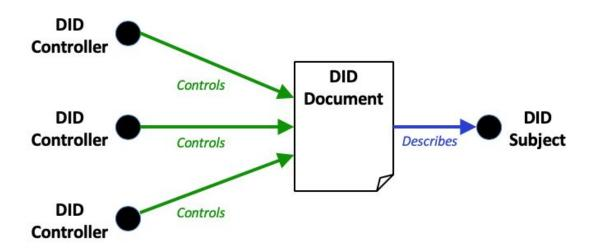


Figure 1: Multiple independent DID controllers who can each act independently

#### **Option #2: Aggregate DID Controllers**

In this option, all of the DID controllers must act together, such as when using a cryptographic multisig algorithm. This case is functionally identical to a single DID controller as all the DID controller nodes collapse into the DID controller node as shown in Figure 2:

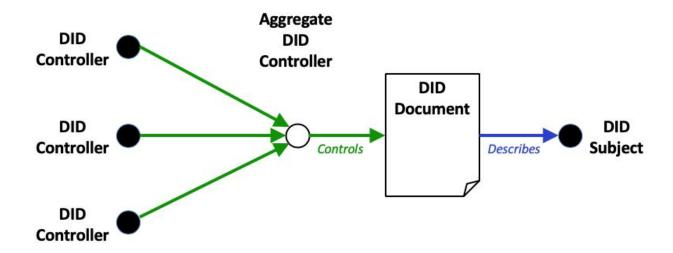


Figure 2: Multiple DID controllers who must all act together as a single aggregate DID controller

### **Option #3: Partial Aggregate DID Controllers**

In this option, some subset of the DID controllers must act together, such as when using an m-of-n cryptographic signature algorithm. This is a variant of option two where only a subset of the DID controller nodes are needed to collapse into the DID controller node. This is shown as dotted "control" arcs in Figure 3:

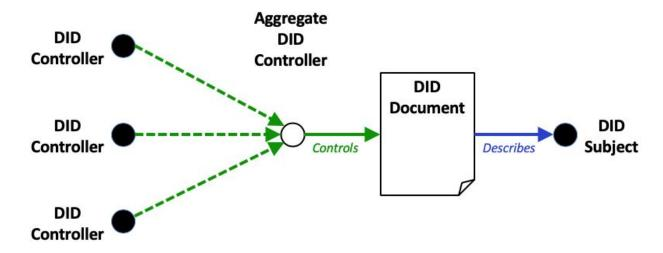


Figure 3: Multiple DID controllers who must act in some combination as a single DID controller

#### Notes:

- 1. These DID controller options can be further nested in any combination.
- 2. In all three of these configurations, only one DID controller may be the target of an

RDF/OWL sameAs arc from the DID subject as shown in Figure 1 of Appendix B.